

# Year 8 options

Subject information booklet 2023-2024

# Contents

# **Core subjects**

English Language	3
English Literature	4
Mathematics	5
Science - double pathway	7

# **Option subjects**

Art	8
Business	10
Citizenship	12
Computer Science	14
Creative iMedia	15
Design and Technology: Graphics	17
Design and Technology: Product Design	19
Drama	21
Film Studies	23
Geography	25
History	27
Hospitality and Catering Level 2 Award	28
Modern Foreign Languages - French I Spanish	30
Community Languages	31
Music	32
PE	34
Photography	35
Religious Studies	37
Science - triple pathway	39
Textiles: Art and Design	41

# Core subjects

English Language, English Literature, Mathematics and Science are core subjects that must be taken by all students.

# **English Language**

Examination board | AQA Syllabus number | 8700

### Course content

- Explore a range of fiction and non-fiction texts.
- Plan and produce a range of different creative writing pieces.

### Course structure

Half-termly units interspersed between English Language and English Literature content.

### Assessment information

Two assessments completed every half term with the second assessment receiving a grade that is logged on the internal English spreadsheet and progress checks.

### **Examination information**

Two exam papers completed at the end of Year 11:

- Paper 1 Read an unseen extract of fiction and answer four comprehension style questions about it. Write a piece of descriptive narrative writing.
- Paper 2 Read an unseen extract of non-fiction and answer four comprehension style questions about it. Write a piece of persuasive writing.

### What do you have to do to be successful in this subject?

Students need to be a confident readers of fiction and non-fiction and be able to use the things they learn in their reading in their own creative writing.

### What you will need to do as part of your learning at home?

Read regularly and complete regular writing tasks set twice a half term.

### Links to post-16 pathways

Students who enjoy English Language at GCSE are well suited to studying A level English Literature.

# **English Literature**

# Examination board I AQA Syllabus number I 8702

### **Course content**

- Macbeth
- The Strange Case of Dr Jekyll & Mr Hyde
- An Inspector Calls
- Power & conflict poetry

### Course structure

Half-termly units interspersed between English Language and English Literature content.

### **Assessment information**

Two assessments completed every half term with the second assessment receiving a grade that is logged on the internal English spreadsheet and progress checks.

### **Examination information**

Two exam papers completed at the end of Year 11:

- Paper 1 Respond to a question based on an extract about Macbeth. Respond to a question based on an extract about The Strange Case of Dr Jekyll & Mr Hyde.
- Paper 2 Respond to an essay question about An Inspector Calls. Respond to a comparison question about two power and conflict poems. Respond to a question on an unseen poem.
   Respond to a comparison question between two unseen poems.

### What do you have to do to be successful in this subject?

Students need to be a confident readers of fiction and read a range of historical context to solidify interpretations of texts.

### What you will need to do as part of your learning at home?

Read regularly and complete regular writing tasks set twice a half term.

### Links to post-16 pathways

Students who enjoy English language at GCSE are well suited to studying A level English literature.

# **Mathematics**

Exam board | Edexcel Syllabus number | 1MA1

### Course content

There are three assessment objectives for Mathematics GCSE:

- AO1 Use and apply standard techniques
- AO2 Reason, interpret and communicate mathematically
- AO3 Solve problems within mathematics and in other contexts

### Topics include:

- Venn diagrams
- · Product rule for counting
- Iteration to find approximate solutions
- Solve quadratic inequalities
- Find the nth term of a quadratic sequence
- · Apply the concepts of average and
- · Instantaneous rate of change to graphs
- Interpret areas under graphs and gradients of
- Graphs in real-life contexts e.g. velocity-time
- Equation of a tangent to a circle at a given point

Students will learn and are expected to know these formulae:

- Quadratic formula
- Circle formulae
- Pythagoras' theorem
- Trigonometry formulae for right angled triangles
- · Sine rule, cosine rule and area formula

The curriculum has an emphasis on problem-solving and the key mathematical concepts that relate to rates of change and proportionality.

### **Course structure**

Mathematics will be taught as one, continuous, five year progression from Year 7 to Year 11.

### **Examination information**

There are three examinations taken in June of Year 11, two calculator papers and one non-calculator paper. The balance of the assessment objectives is as follows:

AO1 45-55 AO1 40% 50%	AO1: Use and apply standard techniques
AO2 25-35 AO2 30% 25%	AO2: Reason, interpret and communicate mathematically
AO3 15-25 AO3 30% 25%	AO3: Solve problems within mathematics and in other contexts

### What do you have to do to be successful in this subject?

Students need to be punctual and engaged in learning. Both classwork and homework should be completed with effort. The most successful students are resilient problem solvers, proactive and take ownership of their learning in mathematics. They seek advice from teachers, peers and online resources to develop their understanding of the subject.

### What you will need to do as a part of your home learning

Students will be given weekly homework in mathematics. At least one of these a fortnight will be a written piece of work. Homework should be completed on time and in full, with extension tasks attempted. In Year 11, students will be given a fortnightly exam paper and access to an online database of exam style questions to enable them to practise at home and build their confidence with the GCSE.

The following websites can be used to support home learning:

- www.hegartymaths.co.uk
- www.mymaths.co.uk
- www.mathskitchen.com

### Links to post-16 pathways

Many students go on to study mathematics and further mathematics at A level. At higher education, a degree in mathematics opens the way to many and varied career choices. Possible careers include those in engineering, medicine, actuarial science, operational research, and financial and IT related professions, among many others.



# **GCSE Combined Science Pathway**

Exam board I AQA Syllabus number I 8464

### **Course content**

Combined Science is a core subject. Students study all three disciplines (Biology, Chemistry and Physics) and receive two Science GCSEs.

Biology units	Chemistry units	Physics units
B1 Cell biology	C1 Atomic structure	P1 Forces
B2 Organisation	C2 Bonding	P2 Energy
B3 Infection and response	C3 Quantitative chemistry	P3 Waves
B4 Bioenergetics	C4 Chemical changes	P4 Electricity
B5 Homeostasis and response	C5 Energy changes	P5 Magnetism
B6 Inheritance and evolution	C6 Rates of reaction	P6 Particle model of matter
B7 Ecology	C7 Organic chemistry	P7 Atomic structure
	C8 Chemical analysis	
	C9 Chemistry of the	
	atmosphere	
	C10 Using resources	

### **Course structure**

Content is taught over three years from the beginning of Year 9.

### **Examination information**

Students sit six examinations at the end of the course, each lasting 1 hour and 15 minutes. Students may either sit higher or foundation tier papers.

### What do you have to do to be successful in this subject?

Getting things wrong is part of being a good scientist. Work really hard and don't give up. Enjoy the process of scientific investigation and discovery!

### What you will need to do as a part of your home learning

Students will need to:

- Practise exam questions
- Focus on work related to required practicals
- Be committed to revision

# **Option subjects**

We offer a wide range of subjects at GCSE and students are asked to select four options.

# **Art**

Examination board I Edexcel Syllabus number I 1AD0/02

### **Course content**

The course is divided into two components: component 1, the personal portfolio and component 2, the externally set assignment which is on a theme set by the examining board (Edexcel).

Students create a personal portfolio of work in response to two themes 'Nature into Abstraction' and 'Identity.' Students' work must comprise of supporting studies and personal responses related to these themes. Students start work on these themes in Year 9 and continue with them at a higher and more individual level in Year 10 and Year 11. Research and development of ideas is carried out in the sketchbook and themes are developed through drawing, printmaking, photography, painting, mixed media and sculpture. Students will also have plenty of opportunities to visit galleries and museums during the course.

### Course structure

Component 1: Personal portfolio

Component 2: Externally set assignment

### **Assessment information**

Component 1: Personal portfolio. The coursework element of the course carries 60% of the overall marks towards the final grade.

Component 2: Externally set assignment. The final exam carries the remaining 40% of the overall marks towards the final grade.

All work is marked according to the four assessment objectives which are consistently referred to during teaching to imbed a clear understanding of the criteria for all students. Books are marked regularly and feedback, both written and oral, is given to students so that they know what they need to do to succeed and achieve highly on the course

### **Examination information**

Component 1: Personal Portfolio. The coursework element of the course carries 60% of the overall marks towards the final grade. Component 2: Externally Set Assignment. The final exam carries the remaining 40% of the overall marks towards the final grade. All work is marked according to the four assessment objectives which are consistently referred to during teaching to imbed a clear understanding of the criteria for all students. Books are marked regularly and feedback, both written and oral, is given to students so that they know what they need to do to succeed and achieve highly on the course.

Component 2: Students receive their examination paper in January on a broad-based theme set by the exam board. Over the following period of preparation students use the skills they have learned throughout the course to develop their own personal response to the chosen theme, showing development of ideas and making links with the work of artists. This work leads to a final

personal response and demonstrates excellent technical skill. Students are supported throughout the preparation period and have a ten-hour practical examination set over two days to finalise their sketchbook and personal outcomes according to the assessment objectives. Both components are teacher assessed and externally moderated.

### What do you have to do to be successful in this subject?

The course is practical, so success comes from doing the work. You will need to be creative. You will learn about artists and how they produce their work, what their influences are and how they look at the world around them. Art helps you to acknowledge and celebrate your own uniqueness and diversity. You will need to be organised, be prepared to work independently to develop exciting work, be experimental, be open to ideas and suggestions, work with others to share ideas and resources, be prepared to make mistakes and learn from them and work hard to develop your self-confidence.

### What you will need to do as part of your learning at home?

You are expected to complete a minimum of an hour a week on your art GCSE. This will vary between written artist analysis, reviewing your own work and drawing/painting/sculpting tasks. You should visit museums and galleries as often as you can. It is essential that you are organised and that you bring your sketchbook to every lesson. Every piece of work that you complete will contribute towards your overall GCSE grade. Every piece of work that students complete will contribute towards their overall GCSE grade.

### Links to post-16 pathways

After GCSEs students can continue studying Art. Choosing an arts pathway develops students' creativity in areas including painting, textiles, printmaking, sculpture, graphics, fashion, visual studies, design, computer design software, photography, historical and contextual studies, personal and professional development. Students can choose to study Art A level, BTECs, NVQs and apprenticeships in an arts-related field.



# **Business**

**Examination board I** Pearson Edexcel **Syllabus number I** 1BS0

### **Course content**

Our specification is structured into two themes, taking students from how entrepreneurs start businesses (Theme 1) through to growing and global businesses (Theme 2). There are two equally weighted exam papers, focusing on each specification theme. Theme 1 concentrates on the key business concepts, issues and skills involved in starting and running a small business. It provides a framework for students to explore core concepts through the lens of an entrepreneur setting up a business. Theme 2 examines how a business develops beyond the start-up phase. It focuses on the key business concepts, issues and decisions used to grow a business, with an emphasis on aspects of marketing, operations, finance, and human resources. It also considers the impact of the wider world on the decisions a business makes as it grows.

### Course structure

### Year 9

- Enterprise and Entrepreneurship
- Spotting a Business Opportunity
- Putting a business idea into practice
- Making the Business Effective

### Year 10

- Understanding external influences on businesses
- Growing the business
- Making marketing decisions

### Year 11

- Making product decisions
- Making financial decisions
- Making human resource decisions
- Preparation for external examinations

### Assessment information

Students will take two written examinations where a variety of tasks are undertaken. The final exams are a mixture of multiple choice, short answer, extended writing, and data response questions. Students must complete all assessment in May/June in any single year.

- Theme 1 (Investigating Small Business) is examined by written examination lasting 1 hour and 30 minutes. The paper consists of questions totalling 90 marks and is worth 50% of the qualification. Paper code 1BS0/01.
- Theme 2 (Building a Business) is examined by written examination lasting 1 hour and 30 minutes. The paper consists of questions totalling 90 marks and is worth 50% of the qualification. Paper code 1BS0/02.

Additionally, formative assessment will take place throughout the course in the form of end of topic tests.

### **Examination information**

Paper 1 1BS0/01 Paper 2 1BS0/02 Theme 1: Investigating Small Business Compulsory paper 50% of the total GCSE

### External assessment:

- 1 hour 30 minutes
  - Multiple choice, short, extended answers, and calculations
- (90 marks)

Questions will relate to the content that appears in Theme 1 and students may draw on underpinning knowledge and understanding developed through Theme 2 as appropriate.

Theme 2: Building a Business Compulsory paper 50% of the total GCSE

### External assessment:

- 1 hour 30 minutes
- Multiple choice, short, extended answers, and calculations (90 marks)

Questions will relate to the content that appears in Theme 2 and students may draw on underpinning knowledge and understanding developed through Theme 1 as appropriate.

Quantitative skills will be assessed in each paper and will comprise 10% of the total marks for the qualification.

### What do you have to do to be successful in this subject?

The skills to apply knowledge and understanding to business decision making, analysing financial and business data, problem-solving, attention to detail and creativity. Working in a team and working hard are two qualities required to succeed in Business. An interest in current business affairs and willingness to discuss issues are a must. Additionally, mathematical competency is essential as students will be looking at data response.

What you will need to do as a part of your home learning

Students will complete regular pieces of business homework. These will be interesting and meaningful tasks which include case study questions, independent research, exam questions and additional reading.

### Links to post-16 pathways

A GCSE in Business Studies allows students to understand more about the business world and motivates and challenges students, preparing them to make informed decisions about further study and career pathways.

GCSE Business opens exciting opportunities to study business-related subjects at A-level or as L3 BTEC here at Stoke Newington School and Sixth Form. We live in a corporate world and the markets operate around us constantly. Because of this, business is a universal subject. There are few, if any, careers for which an understanding of business would not be of some benefit. Business studies is also a key to attaining highly paid and challenging roles in all levels of management.

Some careers include banking, sales, product management, general management (consulting, entrepreneurship, and general management), marketing, accountancy and even running your own business.

# Citizenship

# Examination board I AQA Syllabus number I 8100

### Course content

Citizenship is a contemporary subject which explores issues that affect people on a local, national and global level. It is a subject that instructs and guides students on how to fully participate in a range of activities such as political debates and campaigns. Citizenship gives you knowledge of the legal and political systems in the UK as well as its role in the global community. It teaches you to think critically about controversial issues and develops your presentation and advocacy skills. It comprises four themes:

Theme 1 - Life in Modern Britain: identity, diversity, migration, tax, government spending, the media, the role of NGOs, global governance and forms of citizen action.

Theme 2 - Rights and Responsibilities: the theory of rights and responsibilities, rationale for evolution of human rights, legal rights, conflicting rights and responsibilities, rational for law, rule of law, criminality and the criminal justice system, punishment and sentencing.

Theme 3 - Politics and Participation: democracy and other government systems, power of the executive, the legislature and the judiciary in the UK (separation of powers) electoral systems, the role of the political parties and the role of pressure groups.

Theme 4 - Active Citizenship: Students investigate a citizenship issue of their choice and set up a campaign; it involves research, action and reflection. Students additionally use examples of successful campaigning and how it draws links to their own campaign.

### **Course structure**

### Year 9:

- Introduction to Citizenship developing students' understanding of citizenship concepts and skills through the four themes stated above.
- Theme 1 Life in Modern Britain
- Theme 2 Rights and Responsibilities

### Year 10:

- Theme 1 Life in Modern Britain
- Theme 2 Rights and Responsibilities
- Theme 3 Politics and Participation
- Theme 4 Active Citizenship

### Year 11:

- Theme 2 Rights and Responsibilities
- Theme 3 Politics and Participation
- Active Citizenship revisited
- Revision

### **Assessment information**

- Two written examinations at the end of Year 11 = 100% of GCSE grade
- Multiple choice, short answer, source based questions and extended answer questions
- Content and subject knowledge 75%
- Student action 15%
- Knowledge of other Citizenship actions 10%

### **Examination information**

Exam Paper 1: 1 hr 45 mins written exam

- Total marks: 80
- 50% of GCSE Questions
- Section A Active citizenship Active citizenship questions (40 marks): questions on the

- citizenship action of others and questions on the students taking citizenship action investigation (40 marks)
- Section B: Politics and participation (40 marks): question types: multiple-choice, short answer, source-based questions, extended answer (8 marks) questions based in short sources with marks differing values and requiring additional knowledge application and evaluation

### Exam Paper 2: 1hr 45mins written exam

- Total marks 80
- 50% of GCSE questions
- Section A: Life in modern Britain questions (40 marks): Questions based in short sources with marks differing values and requiring additional knowledge application and evaluation
- Section B: Rights and responsibilities questions (40 marks): Question types: multiple-choice, short answer, source-based questions, extended answer, questions based in short sources with marks differing values and requiring additional knowledge application and evaluation

### What do you have to do to be successful in this subject?

Students will need to:

- Have an awareness and interest of issues in the news which affect the UK.
- · Read around topics by watching the news, reading the news and debating the news.
- Be prepared to debate issues and participate in active citizenship activities.
- Be organised and be able to work independently and within a group in order to take responsible action in school, on local and global community issues.
- Be keen to practise skills such as negotiation, collaboration, discussion and debate.
- Be able to evaluate, analyse, critique and argue points both verbal and in written form.

### What you will need to do as part of your learning at home?

Students will:

- Need to keep up to date with major news events and important political developments.
- Be expected to devise, plan, carry out and evaluate their own active citizenship campaign.
- Need to review all content of the course.
- Be expected to complete longer essays and written answers including exam questions.

### Links to post-16 pathways

Post 16 courses: government and politics, law, philosophy and ethics, sociology, economics, journalism.

Careers: member of parliament, lawyer, political journalist, human rights campaigner, prison officer, police officer, teacher, social worker, youth worker, fraud officer, trade union official, working for charities and non-governmental organisation, working for bodies such as the United Nations or Home Office, welfare rights worker.

# **Computer Science**

# **Examination board I OCR Syllabus number I J277**

### Course content

This is a GCSE which involves understanding how computers work both in terms of hardware and coding. Students will find out how different elements function, and they will also develop an understanding of how to use computational logic to develop programming solutions.

The course is made up of two units:

- 1) Computer systems
- Systems architecture
- Memory
- Storage
- · Wired and wireless networks
- Network topologies, protocols and layers
- System security
- Systems software
- Data representation
- Ethical, legal, cultural and environmental concerns
- 2) Computational thinking, algorithms and programming
- Algorithms
- Programming techniques
- Producing robust programs
- Computational logic
- Programming languages and translators and facilities of languages

### **Course structure**

The course is made up of two units.

- J277/01: Computer systems
- J277/02: Computational thinking, algorithms and programming

### **Examination information**

Hardware theory: Exam of 1 hour 30 minutes (50% of final mark). Computational logic: Exam of 1 hour 30 minutes (50% of final mark).

### What do you have to do to be successful in this subject?

Students must show aptitude in Maths and be able to spend time solving problems and work independently. Students should have a logical mind and be able to work independently outside lesson time and have an interest in solving puzzles and interested in latest technology. Being good at playing games does not mean a student will be a computer scientist. It is an academic subject and the 4th science you will be studying. Students just using lesson time cannot complete this course successfully.

### What you will need to do as a part of your home learning

Students will be expected to develop their understanding of theory and programming through homework tasks linked to the syllabus which will be set throughout the year.

### Links to post-16 pathways

Students studying GCSE Computer Science can then move on to study A level Computer Science. Students can, alternatively, enrol in anapprenticeship or vocational programmes focusing on IT.

# **Creative iMedia**

# Examination board I OCR Syllabus number I J834

### Course content

Learning about the media is learning about all the ways people tell stories. Whether that's stories in pictures, stories in films and animations or stories in games. Some stories make us laugh; some make us scared to turn off the lights; some stories are true; some are fantastical. This subject is about the stories we tell and how to tell them.

The SNS Media Department now runs two exciting courses, one for digital productions like animation, games design and graphics and one for film. You can find information about Creative iMedia here (Film Studies is covered elsewhere in this document):

- OCR Creative iMedia allows students really to harness their creative potential. It's a vocational
  course that places production at the heart of everything we do. Students will learn about
  practical production techniques using software like Photoshop (images), Unity (games design)
  and Stop Motion Studio/Maya (clay/digital animation). They also learn about the principles
  behind working in one of London's many creative industries, including how to plan for big
  production projects.
- The course is 60% coursework and 40% exam.

Creative iMedia is fully accredited and counts towards important milestones like Sixth Form entry and University places, as well as key markers like Progress 8 and Attainment 8. It is the equivalent of 1 GCSE.

### Topics covered:

- Digital pre-production skills
- · Creating digital graphics
- · Creating a digital animation
- · Developing digital games

### **Course structure**

- In Year 9, students are taught the fundamentals behind a range of production media, including digital graphics, animation and computer games design. They are also taught about important underlying concepts such as brand identity and working to a production brief. Pre-production work that will count towards coursework may also be undertaken in this year.
- In Year 10, students work to complete two pieces of coursework in different production media.
   One, Digital Graphics, is mandatory. The second, optional unit will allow a whole class to choose from Animation with Audio, or Digital Games, based on their experiences in Y9.
- In Year 11, students prepare for their examination on the Creative Media Industry.

### **Assessment information**

 The OCR Creative iMedia course consists of two long project-based units (60%) and one 1 hour 30-minute exam (40%).

### **Examination information**

One 1 hour 30 minutes exam in the Creative Media Industry.

### What do you have to do to be successful in this subject?


- A love of all kinds of storytelling, especially visual (e.g. posters, films, vlogs, music videos, games).
- The desire to learn about images, films, games and production.
- A willingness to learn new production software (Photoshop, Premiere, Unity, Maya).
- The passion to see a creative vision through from start to finish.

### What you will need to do as a part of your home learning

- Produce your own media productions we have tons of equipment that's ready to lend, and you can download all the software we use at home for free!
- · Read reviews of key media products.
- Analyse images, films and video games in your own time and for fun.

### Links to post-16 pathways

We run courses at SNS in A Level Film Studies and BTEC Film and Television Production (with an animation component). Alternatively, one of our partner organisations like the SAE Institute may offer more tailored media progression pathways. There are a whole host of Film and TV Apprenticeships coming online from 2021. For more information about working in the UK Creative Industries, including the sorts of roles available, you may wish to consult www.screenskills.com



# **Design and Technology: Graphics**

**Examination board I** Eduqas **Syllabus number I** C600

### Course content

GCSE Design and Technology will prepare students to participate confidently and successfully in an increasingly technological world. Students will gain awareness and learn from wider influences on Design and Technology including historical, social, cultural, environmental and economic factors. Students will get the opportunity to work creatively when designing and making and apply technical and practical expertise. The GCSE places greater emphasis on understanding and applying iterative design processes. Students will use their creativity and imagination to design and make prototypes that solve real and relevant problems, considering their own and others' needs, wants and values. Within the core technical content there is an increased emphasis on the application of maths and science and students will be required to understand the properties and uses of a range of materials used across all the design and technology material areas. Students will learn to design and make products with creativity and originality, using a range of graphic and modelling materials. They will be encouraged to learn through images to use, understand and apply colour and design, to develop spatial concepts, and to understand graphic materials and their manipulation. They will design and make products using a graphic media and new technologies to prepare them for the world of work.

The course is designed to foster awareness of the need to consider sustainability and the environmental impact of their designing. Students are taught by developing their practical skills through projects ranging from packaging design, illustration, hand drawn and computer aided design, branding and promotional materials and technical drawing. Students will also learn about industrial processes, materials and the work of existing designers.

Graphic products specialism can provide an excellent platform for students interested in study at university level or pursuing a career in any graphical discipline such as product design, illustration, architecture, games design and CAD.

### **Course structure**

In Year 9 and Year 10 students learn a range of design development skills through the completion of mini projects and tasks. They will follow the design process from research, design, development of ideas and evaluation. They will develop their communication techniques through the use drawing, computer aided design and modelling. Theory content is also imbedded into lessons giving students a foundation for the exam. In Year 11 they will complete their design and make task. Students are required to submit a single design and make project which should be selected from a list of tasks provided by the exam board at the start of the academic year. This non-exam assessment combines both theory and design development work and includes research, planning and evaluation work: this is worth 50% of the final mark. In May/June of Year 11 students sit a written theory exam. This is worth 50% of the final mark.

### **Assessment information**

The course is assessed through two units. Paper 1 exam is worth 50% of the marks:

- What is assessed?
- Core technical principles
- Specialist technical principles
- Designing and making principles

How is it assessed?

Written exam: 2 hours, 100 marks, 50% of GCSE

- Section A Core technical principles (20 marks) A mixture of multiple choice and short answer questions assessing a breadth of technical knowledge and understanding.
- Section B Specialist technical principles (30 marks) Several short answer questions (2–5 marks) and one extended response to assess a more in depth knowledge of technical principles.
- Section C Designing and making principles (50 marks) A mixture of short answer and extended response questions including a 12 mark design question.

Non-exam assessment - design and make task worth 50% of the marks:

What is assessed?

 Practical application of core technical principles, specialist technical principles and designing and making principles

How is it assessed?

Non-exam assessment: 30–35 hours approx, 100 marks, 50% of GCSE

### Assessment criteria:

- Investigating
- Designing
- Making
- Analysing and evaluating

### **Examination information**

Paper 1 is sat in May/June of Year 11 and is worth 50% of the final mark. It is two hours long.

### What do you have to do to be successful in this subject?

- · Have a high level of artistic ability
- Enjoy modelling and designing
- · Be inventive and creative
- Be good at problem solving
- Have an interest in design
- An interest in studying the subject at a higher level

### What you will need to do as a part of your home learning

- Complete exam questions to reinforce learning
- · To take an active interest in design
- · Visit museums and galleries
- Enjoy drawing and developing techniques
- Use revision guide to build on learning in class
- Complete all homework to the best of your ability

### Links to post-16 pathways

This subject provides the perfect platform of learning for students looking to study graphic communications at A level. This A level is much more directed towards an artistic approach and will serve students who have an eye on going to university to study a degree in the arts.

# **Design and Technology: Product Design**

Examination board I Eduqas Syllabus number I C600

### Course content

To be a good designer and manufacturer it is important to understand how products have developed. On this course you will learn how a product is designed and made. A designer must consider the effect their design will have on others and so we cover social, moral and cultural significance of our work. This course is for students who are interested in designing and making using a variety of resistant materials and processes using wood, plastic and metals. Students are taught through a range practical skills.

### Course structure

There will be three design/make projects in Year 9 and 10 concentrating on the 3 main materials (wood, plastic, metal). The major project (non examination assessment) will start at the summer term in year 10 and will continue until the end of the spring term in Year 11. This is worth 50% of final mark. Students are required to submit a single design and make project which should be selected from a list of tasks provided by the exam board at the start of the academic year. The NEA combines both theory and design development work and includes research, planning and evaluation work: this is worth 50% of the final mark. In May/June of Year 11, students sit a written theory exam. This is worth 50% of the final mark.

### **Assessment information**

The course is assessed through two units.

Paper 1 - exam is worth 50% of the marks:

What is assessed?

- Core technical principles, specialist technical principles, designing and making principles How is it assessed?
- Written exam, 2 hours 100 marks, 50% of GCSE
- Section A Core technical principles (20 marks) a mixture of multiple choice and short answer questions assessing a breadth of technical knowledge and understanding.
- Section B Specialist technical principles (30 marks) several short answer questions (2–5 marks) and one extended response to assess a more in-depth knowledge of technical principles.
- Section C Designing and making principles (50 marks) a mixture of short answer and extended response questions including a 12 mark design question.

Non-examined assessment / Design and make task is worth 50% of the marks:

What is assessed?

 Practical application of core technical principles, specialist technical principles, designing and making principles.

How is it assessed?

- Non-exam assessment (NEA): 30–35 hours approx.
- 100 marks, 50% of GCSE

Assessment criteria:

- Investigating
- Designing
- Making
- Analysing and evaluating

### **Examination information**

A two-hour written exam at the end of Year 11. This will consist of a design task and subject knowledge based questions.

### What do you have to do to be successful in this subject?

Students need to:

- Enjoy working with woods, metals and plastics
- · Be confident using tools and machinery
- Be able to draw both freehand and technically
- · Be inventive and creative
- Have an interest in sustainability and ethical design issues
- · Want to carry on the course at A level and want a career in product design or manufacture

### What you will need to do as a part of your home learning?

Each week students will be given tasks to research, design and evaluate. Along with these, they will be given exam questions to complete. These exam questions will give students better exam technique as well as reinforcing the subject knowledge they learn in class.

### Links to post-16 pathways

This course is will prepare students for a variety of design-based subjects in further education, as well as providing a good base of information for students looking to have a career in this field.



### **Drama**

Examination board I Edexcel Syllabus number I 1DR0

### **Course content**

Drama GCSE at Stoke Newington is a varied course designed to allow students to explore and communicate ideas through various aspects of Drama. It provides students with opportunity to explore a wide range of Themes, Practitioners (such as Stanislavski and Brecht amongst others) and Theatre History alongside developing skills in group work and performance. Pupils can gain knowledge, skills and understanding through practical participation and performance utilising a range of different explorative strategies and performance techniques. The course culminates in a written exam which draws upon students' understanding from across the course and explores aspects of being a performer, a director and a designer. The skills they learn on the course will prepare them for all forms of further education in both sixth form and college as well as university or employment.

### **Course structure**

- In Year 9, students explore all aspects of the GCSE course including a mock devising exam. Students will develop understanding of theatrical conventions and practitioners and studying a script for a mock performance and written exam.
- In Year 10, students further explore devising skills and look at non naturalistic performance styles. In spring of Year 10, students devise their own original performance and will be formally assessed as part of Component 1 – Devising (40% of GCSE). In summer of Year 10, students begin exploring Component 3 - Theatre Makers in Practice by reading and performing extracts of the set text An Inspector Calls by JB Priestley. There is a mock paper in June of Year 10.
- In Year 11, students consolidate and further explore their understanding of An Inspector Calls and sit a mock examination of component 3. In March students rehearse and perform their Component 2 performance from text (20% of GCSE) pieces to an external examiner. In May, students will sit their component 3 Theatre Makers in Practice (40% of GCSE).

### **Examination information**

- Component 1 Devising 40% of GCSE students perform a 10-25 minute devised piece and are assessed on performance or design realisation (lighting/sound/costume/props/set). This is worth 10% of the GCSE and will be in spring term in Year 10. There is also an accompanying portfolio which is worth 30% of the GCSE.
- Component 2 Performance from text 20% of GCSE students perform two extracts from a scripted piece to a visiting examiner. A combination of two of the following: monologue (2-3 mins), duologue (3-5mins) or group piece (10-15 mins).
- Component 3 Theatre makers in practice 1 hour 45 minutes exam paper 40% of GCSE students are assessed in two sections. Section A is 45 marks and explores a set text (currently An Inspector Calls by JB Priestley). Section B is 15 marks and is an evaluation of a live performance.

### What do you have to do to be successful in this subject?

An outstanding Drama student is one who is passionate about and committed to the subject. The course is practical in nature but is not necessarily all about performance. To be successful students need to possess good communication skills, be adaptable and able to work as part of a team, as well as being comfortable to work independently. Students have to direct themselves and others, organise and record rehearsal schedules, keep notes and ideas for their portfolio as well as working closely with others. It is a collaborative subject in nature; there is lots of time spent with others in lesson and after school. It is expected that for Component 2 in particular students will need to organise extra rehearsal time outside of lessons. Students need to possess

strong organisational skills and a good work ethic. Students will explore performing, directing and designing – the ability to make justified and informed opinions is an important part of the course.

### What you will need to do as part of your learning at home?

Homework is an important part of the course. Students will be expected to carry out independent research, evaluate their own work and that of others, learn lines and annotate scripts. Homework is set weekly. Set texts are expected to be read and continuously revisited at home.

### Links to post-16 pathways

We firmly believe that our drama curriculum should underpin all aspects of a student's education and allow them to flourish as they move towards the world of work. Drama is taught not only to be a specialist arts subject but also to ensure that students have key skills required in any industry. To this end whilst many students continue to study drama at A level and go on to study performance or drama degrees we have also supported many young people as they move into the performing arts industry.

Our GCSE and A level courses are designed to allow students to fully explore the roles of performer, director and designer and so whilst we fully encourage actors, we also see many students continue to study stage and set design, or lighting and music production. Our teachers have a variety of experience and we support students in preparation for auditions for drama schools, universities and acting agents. The expertise in the department include professional acting and Fringe Theatre and we are best positioned to support those students who wish to move into the performing arts industry.

However, it's not all about acting – we truly feel that studying drama allows young people to grow in confidence, feel that their voices can be heard and consolidate a love of learning. Skills that any young person can take with them into whatever they wish to achieve in the future.



# **Film Studies**

Examination board I Eduqas Syllabus number I 603/0889/8

### **Course content**

Learning about Film is learning about all the ways people tell stories. Some stories make us laugh; some make us scared to turn off the lights; some stories are true; some are fantastical. This subject is about the stories we tell and how to tell them.

The SNS Media Department now runs two exciting courses, one for digital productions like animation, games design and graphics and one for film. You can find information about Film Studies here (Creative iMedia is covered elsewhere in this document):

GCSE Film Studies allows student with the specific love of film to explore their interest at a
specialist level. The course is analytical and asks big questions like how film-makers make
their audiences feel different things, how you can tell the same story in different ways, and how
different groups (e.g. women and teenagers) are represented on film. The course is 70% exam
and 30% coursework.

GCSE Film Studies is fully accredited and counts towards important milestones like Sixth Form entry and University places, as well as key markers like Progress 8 and Attainment 8.

### **Topics covered**

- US film comparative study (e.g. Dracula (1932); The Lost Boys (1987))
- Key developments in film and film technology
- US independent film (e.g. The Hurt Locker)
- Global English/non-English language film (e.g. Slumdog Millionaire)
- Contemporary UK film (e.g. Attack The Block)
- Film extract production [coursework] (screenplay or video production)
- \*As the films offered by the syllabus are being updated this year, no final decision has been made yet about which films will be studied for this year group.

### **Course structure**

- In Year 9, we lay foundation of studying film, including camera decisions, editing and mise-enscene. Student will also study at least one of their 6 set-texts for examination in this year.
- In Year 10, students study a further 4 films in preparation for their exam in Year 11. Students
  end the year by preparing for their production coursework: to make the opening sequence of a
  horror film.
- In Year 11, students complete their production coursework in the first term of the year and then study the remaining film of their 6, before revision and exam preparation starts.

It is a GCSE qualification (fully accredited; Level 2 equivalent) which consists of 30% coursework and 70% exam (2 exams).

### **Assessment information**

Students will take an analytical approach to British, American and international film. Assessment will be through two 1 hour 30 minute exams (70%) and one piece of film production, including an evaluative analysis (30%).

Examination information

Film pathway

- One 1 hour 30 minutes exam on key developments of US film (35%)
- One 1 hour 30 minutes exam on key developments of global film (35%)

### What do you have to do to be successful in this subject?

- A love of all kinds of storytelling, especially visual.
- The desire to learn about cinematography, movies and the history of film
- A willingness to learn how to use new production hardware/software (Mac computers/ DSLRs/Adobe Premiere Pro).
- The passion to see a creative vision through from start to finish.
- GCSE film studies is an essay-based subject, so be prepared to write essays.

What you will need to do as a part of your home learning

- Produce your own films we have tons of equipment that's ready to lend, and you can download all the software we use at home for free!
- Read reviews of key film products.
- Analyse films and in your own time and for fun (e.g. by watching Cinemasins).
- Enhance your own knowledge by watching films and TV outside the set-texts of the course.

### Links to post-16 pathways

We run courses at SNS in A Level Film Studies and BTEC Film and Television Production (with an animation component). Alternatively, one of our partner organisations like the SAE Institute may offer more tailored media progression pathways. There are a whole host of Film and TV Apprenticeships coming online from 2021. For more information about working in the UK Creative Industries, including the sorts of roles available, you may wish to consult www.screenskills.com



# Geography

# Examination board I AQA Syllabus number I 8035

### Course content

The course is delivered through three main units which comprise several sub-topics spanning human and physical geography and geographical skills and fieldwork. These are as follows:

- Living with the physical environment
  - Section A: The challenge of natural hazards: tectonic hazards volcanoes, earthquakes, tropical storms, extreme weather in the UK, climate change – evidence and impacts.
  - Section B: Physical landscapes in the UK: coastal landscapes, river landscapes
  - Section C: The living world: ccosystems, tropical rainforests, hot deserts
- Challenges in the human environment
  - Section A: Urban issues and challenges: a case study of a major city in an LIC or NEE and a major city in the UK to highlight issues in countries ranging in development.
  - Section B: The changing economic world: global variations in development, reducing the development gap, rapid economic development in an LIC or NEE.
  - Section C: The challenge of resource management: resource management and water
- Geographical applications
  - Section A: Issue evaluation: an issue based set of exam questions which are synoptic so
    will incorporate elements from all of the other taught topics. Students will receive a prerelease resource based on the issue prior to the exam in order to guide their preparatory
    work
  - Section B: Fieldwork: students are asked a range of questions based on 1. Fieldwork materials from an unfamiliar context and 2. Students own fieldwork enquiries.

### **Course structure**

- Year 9 Living with the physical environment.
- Year 10 Challenges in the human environment (Year 10 students will also complete fieldwork in Walton on the Naze and the London Docklands and complete a geographical investigation in class based on their findings).
- Year 11 Students receive the pre-release booklet with information on a geographical issue
  in March and will spend a number of lessons breaking down the information and interpreting
  the contents in order to prepare themselves for paper 3. Students revisit the Year 9 and Year
  10 topics in revision sessions in class as well as going over the findings from their fieldwork in
  Year 10.

### **Examination information**

There are three exam papers at the end of Year 11:

- The first examination focuses on section 1 of the course, physical geography. It is 90 minutes, worth 88 marks and makes up 35% of the total GCSE grade.
- The second paper is also 90 minutes and worth 88 marks, also making up 35% of the GCSE grade. This examination focuses on section 2 of the course, human geography.
- The final paper is 75 minutes. It is worth a total of 76 marks and makes up 30% of the total GCSE grade. This examination has a focus on section 3, geographical applications and skills.

There is no controlled assessment for geography. The examination makes up 100% of the final grade. Students are also assessed on a half-termly basis in class, at the end of each sub-topic as well as mock exams at the end of Year 10 and January of Year 11.

### What do you have to do to be successful in this subject?

- Enjoy maths and statistical analysis.
- Comfortable with extended writing in exam situations.


- Be interested in other places around the world.
- Have an interest current affairs.
- Can draw connections between a range of issues.
- Enjoy standing out in the cold (and rain) during fieldwork.
- · Have graph drawing skills.

### What you will need to do as part of your learning at home?

- Take responsibility for your learning outside the classroom by dedicating 60 minutes to Geography homework each week. If students do not have 60 minutes of homework they must use thier time to review the learning from the lessons.
- Miss no more than one deadline for a piece of homework without a parent/carer note and students must rectify this by arranging and meeting a revised deadline.
- · Take responsibility for catching up on missed lessons by asking a friend.
- Home learning in Geography will involve vital exam practice, research for case studies and knowledge based online tests. All activities are essential to students' success as geography students.

### Links to post-16 pathways

A levels in Geography, Economics, Sociology, Biology, Politics.



# **History**

### Examination board I AQA Syllabus number I 8145

### Course content

Paper 1 - Understanding the modern world

- Unit 1: Conflict and tension 1894-1918
- Unit 2: America 1920-1973 opportunity and inequality

Paper 2 - Shaping the nation

- · Unit 3: Britain Migration Empire and the People
- Units 4/5: Elizabethan England C1568-1603 including study of the historic environment

### **Course structure**

Year 9 - Skills building, Britain - Migration Empire and the People.

Year 10 - Conflict and tension, America: opportunity and inequality.

Year 11 - Elizabethan England including the historic environment.

### **Examination information**

Two written exams:

Paper 1 - Understanding the modern world

Written paper - 2 hours - 84 marks 50% of the GCSE

Paper 2 - Shaping the nation

Written paper - 2 hours - 84 marks 50% of the GCSE

### What do you have to do to be successful in this subject?

Students must:

- Ask the question 'why?'
- Investigate problems
- Understand the world we live in today
- Debate
- Read
- Write
- Remember information

### What you will need to do as part of your learning at home?

- Take responsibility for your learning outside the classroom by dedicating 60 minutes to history homework each week. If students do not have 60 minutes of homework they must use their time to review the learning from the lessons.
- Miss no more than one deadline for a piece of homework without a parent/carer note and they
  must rectify this by arranging and meeting a revised deadline.
- Take responsibility for catching up on missed lessons by asking a friend.

### Links to post-16 pathways

· History opens doors to many A levels.

# Hospitality and Catering - Level 2 Vocational Award

Examination board | Eduqas Syllabus number | 5409

### Course content

According to the British Hospitality Association, hospitality and catering is Britain's fourth largest industry and accounts for around 10% of the total workforce. Since 2010, over 25% of all new jobs have been within the hospitality and catering sector with the majority of new roles falling within the 18-24 age groups. The ability to plan, prepare and present food is an essential skill within the hospitality and catering industry. The Eduqas Vocational Award in Hospitality and Catering equips learners with theoretical knowledge about the industry as well as enabling them to develop practical skills in planning, preparing and cooking a variety of dishes.

This course is for students who are interested in the food industry, nutrition, catering and the related industries. This course will teach students how to prepare, cook and serve a wide range of healthy and nutritious dishes using a range of techniques, Students learn a wide variety of culinary skills, how to present and serve food. They also learn about the environmental, ethical and economic effects of food preparation. Students will sometimes have to supply additional ingredients on top of the basic ones the school supplies. They are expected to take their food home, taste and evaluate it.

The course we are delivering is equitable to the GCSE and counts to the progress 8 measures, so this will not affect your child's progress or outcomes. Instead of a 1-9 grade students will be graded a pass, merit, distinction or distinction\*.

### **Course structure**

Edugas Vocational Awards in Hospitality and Catering consist of two units:

- Unit 1- hospitality and catering industry: focuses on learning about different types of providers, legislation, food safety and the roles and responsibilities within the sector.
- Unit 2 hospitality and catering in action: develops learners' practical skills for planning, preparing, cooking and presenting nutritional dishes meeting the client needs.

In years 9 and 10, students will work practically to build a range of essential food preparation skills as required by the specification. In Year 9 students will complete a Level 2 Health and Hygiene certificate which is an industry recognised award in hospitality and catering hygiene practices. Students will complete mock non-examination assessment in preparation for Year 11. For example, they will be given a brief to investigate and plan and prepare dishes which meet a brief set by the exam board. In Year 11, students will complete their non-examination assessments this year. The task will require written coursework which is made up of research, investigating, trialling, time planning and a final practical exam. In May/June of Year 11 students will sit a written theory exam which comprises 40% of the final mark.

### Assessment information

Unit 1 - hospitality and catering industry - exam in June 1 hour 30 minutes 40%

Unit 2 - hospitality and catering in action - non exam assessment 60%

### **Examination information**

Single examination paper based on the five main learning outcomes from unit 1 - hospitality and catering industry - 1 hour 30 minutes 40%

### What do you have to do to be successful in this subject?

- Have an interest healthy eating and nutrition.
- Enjoy preparing, cooking and serving food.
- Be interested in how food is produced and where it comes from.
- Enjoy tasting and cooking new foods!
- Enjoy developing new skills and like a challenge!

### What you will need to do as part of your learning at home?

- Practise exam questions.
- · Carry out research into recipes, ingredients and processed foods.
- · Cook healthy nutritious food at home as much as possible.
- Watch and learn from cookery shows on TV and experiment with flavours and ingredients.
- Keep a food diary of your cooking and eating experiences.

### Links to post-16 pathways

After completing the WJEC Vocational Award in Hospitality and Catering learners might be interested in progressing to other qualifications relevant to working in the sector, such as:

- WJEC Level 3 Applied Certificate
- Diploma in Food Science and Nutrition Level 2
- Level 3 Diplomas in Hospitality and Catering Level 2
- Level 3 Diplomas in Professional Cooking
- Level 3 Diploma in Hospitality and Tourism Management
- Apprenticeships



# Modern Foreign Languages: French I Spanish

IMPORTANT: currently being developed and pending final accreditation by Ofqual.

### **Examination board I** Edexcel

Syllabus number I Level 1/Level 2 GCSE in French/Spanish (2024)

### Important information:

You can only take a Modern Foreign Language GCSE if you have studied it at Key Stage 3\*. This means:

- A student who studied Spanish during Years 7 and 8, can only choose Spanish at GCSE.
- A student who studied French during Years 7 and 8, can only choose French at GCSE.

\*There is one exception to this: if you have prior knowledge of the language (home language) that you did not study at KS3. In this circumstance it may be chosen at GCSE. In order for this to be verified, a levelling test must be taken during Year 8 Spring Term (before the Options Deadline). ONLY if the student passes the test (minimum 80%), will they be allowed to select it at GCSE.

Please note: the draft qualification has not yet been accredited by Ofqual. The course content below is yet to be confirmed, but gives you an idea of what is being decided upon.

### **Course content**

The new MFL GCSE – what's changed?

The linguistic content of GCSE French and Spanish will focus largely but not exclusively on the most commonly occurring vocabulary of each language; students will be expected to know 1,200 lexical items for the foundation tier, and a further 500 lexical items for the higher tier.

There will be new assessment objectives. Skills will no longer be equally weighted at 25% each and skills will be assessed together rather than separately similar to how A-levels already work. The assessment objectives reflect real-life language use, where skills are used interchangeably.

The subject content being assessed will be built around vocabulary, grammar and phonics. A read-aloud task will form part of the GCSE assessment, meaning there is a greater emphasis on SSC – sound symbol correspondences. Students will be encouraged to use language skills interchangeably – such as reading a text followed by taking part in a short unprepared conversation about it. Students will have to complete dictation exercises (SSC – sound symbol correspondences). Questions testing comprehension will be in English; rubrics will be in English.

### Possible thematic contexts

The vocabulary in this qualification enables students to communicate across a range of engaging and relatable thematic contexts, which are relevant to their current and future needs.

We asked students and teachers about the subjects that were meaningful and interesting to them, and selected the following six broad thematic contexts to provide a focus for the teaching and learning of the vocabulary and grammar listed:

- My personal world
- Lifestyle and wellbeing
- My neighbourhood
- · Media and technology
- · Studying and my future

### **Assessment information**

The qualification consists of:

- · three externally-examined papers assessing separately listening, reading and writing
- one speaking assessment set by Pearson and conducted by a teacher.

All assessments are marked by Pearson.

### **Examination information**

To be confirmed: The draft qualification has not yet been accredited by Ofqual.

### What do you have to do to be successful in this subject?

- Passion for learning languages.
- Ability to study and master language areas independently.
- · Develop the ability to speak and write spontaneously.

### What you will need to do as part of your learning at home?

It is a fact that the acquisition of a second language is directly proportional to independent daily practice/revision and the regular use of it. In addition to homework, students are to practise with any area or topic of the language they find interesting. There is no restriction. Students who develop the ability to explore the language and to use it independently progress faster, their vocabulary increases manifold and their comprehension and communication skills evolve in a shorter period of time. We request that students practise the language on a daily basis for a reasonable amount of time. It should not be long (an average of 10-15 minutes), but it is vital to be consistent.

### Links to post-16 pathways

This qualification offers a suitable progression route to A Levels in Spanish and French. In addition, the study of one language at GCSE can facilitate and help promote the learning of other languages. The qualification may also add to an individual's employability profile. Students will be able to apply their knowledge, skills and understanding to authentic, real-life contexts. They will develop transferable skills that support higher education study and the transition to employment, together with an understanding and appreciation of Spanish or French speaking countries and their respective cultures.

# **Community Languages**

Applies to Arabic, Bengali, Chinese, French, Gujarati, Hebrev, German, Greek, Italian, Japanese, Polish, Portuguese, Russian, Spanish, Turkish, Urdu.

Students speaking fluently other languages that are not their timetabled lesson can by independent preparation sit GCSE exam facilitated by SNS.

Entry requirements: strong skills in listening, speaking, reading and writing.

To enquire, please email: community.languages@sns.hackney.sch.uk

# Music

# **Examination Board I OCR Syllabus Number I** J536

### Course content

GCSE Music caters for all musicians from any musical background. It's not essential to be able to read music or have completed grades in your instrument of choice, you just need to be willing to perform and create your own compositions. All students taking GCSE Music will get priority for instrumental and vocal lessons in school.

- Develop performing skills individually and in groups to communicate musically with fluency and control of the resources used.
- Develop composing skills to organise musical ideas and make use of appropriate resources.
- Recognise links between the integrated activities of performing, composing and appraising and how this informs the development of music.
- Broaden musical experience and interests, develop imagination and foster creativity.
- Develop knowledge, understanding and skills needed to communicate effectively as musicians.
- Develop awareness of a variety of instruments, styles and approaches to performing and composing.
- Develop awareness of music technologies and their use in the creation and presentation of music.
- Recognise contrasting genres, styles and traditions of music, and develop some awareness of musical chronology.

### **Course structure**

- My music learners should study their instrument, which any be any of the following any
  instrument, voice, DJ-ing, sequencing (realisation using ICT).
- The concerto through time learners study the concerto and development from 1650–1910 through to the baroque solo concerto, the baroque concerto grosso, the classical concerto, and the romantic concerto.
- Rhythms of the world learners study the tradition rhythms from four geographical regions of the world including – India and Punjab, Eastern Mediterranean and Middle East, Africa, and Central and South American.
- Film music learners study a range of music used for films and video games.
- Conventions of pop learners study a range of popular music including: solo artists from 1990 to present day, rock n roll of the 50s and 60s, rock anthems of the 70s and 80s, and pop ballads of the 70s, 80s and 90s.

### **Assessment information**

Integrated portfolio (30% of total GCSE)	Practical component (30% of total GCSE)	Listening and appraising (40% of total GCSE)
<ul> <li>Performance on the learner's chosen instrument</li> <li>Composition to a brief</li> </ul>	<ul> <li>Ensemble performance (minimum 1 minute).</li> <li>Composition to an OCR set</li> </ul>	A 1 hour 30 minutes     written paper, with     CD. Aural recognition     and context unheard/     unfamiliar music from
set by the learner.	brief (minimum 3 minutes).	within the areas of study.

### **Examination information**

Unit 1: Integrated Portfolio 30%

- Recording of one solo performance and one composition decided by the student. 60 marks. Unit 2: Practical component 30%
- One ensemble performance (two or more players) and one composition to a 'brief' set by exam board. 60 marks.

Unit 3: Listening & Appraising 40%

1 hour 30 minutes written exam. Unheard music from areas of study 2, 3, 4 and 5. 80 marks.

### What do you have to do to be successful in this subject?


Regular private instrumental/vocal practice is one of the most important things students need to be doing if they study GCSE Music. Performance makes up 30% of the course so students need to be prepared. Students can practice at home or in at school. Regular practice helps create ideas for composing. Confident performers are often confident composers. Throughout the three years of study, students will also been given regular written homework to prepare them for the listening exam. The homework will often be listening based exercises covering the key areas of study.

### What will you need to do as part of your learning at home?

In terms of learning at home, pupils should be completing regular practice on their chosen instrument/voice. It is suggested that pupils complete around 20 minutes of practice a day, or longer practice sessions every couple of days to ensure they are constantly progressing with their performance. Pupils should also complete all homework on time to make sure they don't fall behind, and pupils can access all of the learning resources to succeed in the course via our website page: www.snsmusic.co.uk/gcse.

### Links to post-16 pathways

Students can study Music at A level which provides an excellent foundation for students looking to study at university. The are also a wide variety of career paths available to musicians.



# PE

# **Examination board I OCR Syllabus number I J587**

### Course content

Applied anatomy and physiology; physical training; socio-cultural influences; sport psychology; health fitness and wellbeing. Non exam content: performance in 3 sports + analysis and evaluation of sporting performance coursework

### **Course structure**

Three units, two are exam based and taught in classrooms like any other GCSE. The third unit is the non-exam assessed one and is made up of assessments in 3 sports and one piece of coursework.

### **Assessment information**

Two 60 mark 1 hour exams. One piece of written coursework evaluating and improving sport performance. Three assessments of sporting performance from a mix of individual and team sports.

### What do students have to do to be successful in this subject?

Regular participation in at least one sport outside of school and attending after school clubs as well will enable students to hopefully do well in the practical assessment. Mostly, a passion and enthusiasm for sport as a whole, not just football is good start point.

### What you will need to do as part of your learning at home?

Playing regular competitive sport and regular revision of learning will support students to achieve.

### Links to post-16 pathways

Success on the GCSE can lead to students taking A Level PE or BTEC Sport here and then on from that, any sport related degree is attainable.



# **Photography**

Examination board I AQA Syllabus number I 8206C/8206X

### **Course content**

The course is divided into two components – Component 1, the coursework element and Component 2, the externally set assignment which is on a theme set by the examining board. The coursework consists of a selection of work resulting from trials and experiments, skills based workshops and mini-projects to help develop an understanding of the technology and techniques used in photography. These skills are transferred into two main projects – 'Nature Into Abstraction' and 'Identity/Portraiture'.

The coursework projects are started in Year 9 and continue through into the early part of Year 11. Skills become stronger and confident, independent ideas emerge to create personal responses which are highly developed. Students learn the skills required to produce outstanding personal responses both in the camera and in digital post-production. They also develop significant transferrable skills which they carry forward with them into further education and beyond.

### **Course structure**

Component 1: portfolio (coursework) - 60%

Component 2: externally set assignment (exam) - 40%

### **Assessment information**

- Component: 1 portfolio. The coursework element of the course carries 60% of the overall marks towards the final grade.
- Component: 2 externally set assignment. The final exam carries the remaining 40% of the overall marks towards the final grade.

### **Examination information**

Component 2: – Externally set assignment. The awarding body release the exam paper in January and students choose one theme/question from a series of seven different options. They have a choice and so they can choose something which really appeals to them! Over the following period of preparation (approximately 10 weeks) students use the skills they have learned throughout the course to develop their own personal response to their chosen theme, showing development of ideas and making links with photographers' work. This work leads to a final photograph or series of photographs which is both personal and demonstrates excellent technical skill. Students are supported throughout the preparation period and have a ten hour practical examination set over two consecutive days to finalise their portfolio of work and personal outcomes according to the assessment objectives.

### What do you have to do to be successful in this subject?

A successful photography GCSE student needs to work hard to learn new techniques and skills. It is exciting to have access to cameras and professional equipment – students can borrow cameras from the department, they don't need to have your own (although it can sometimes be easier if they do have a camera as during examination periods there are a lot of people who want to borrow them!).

The course is practical so students will take photo shoots during lessons as well as (and this is critical to success) work independently out of school time on location shoots. Students will need to be creative and learn about photographers and how they produce their work, what their influences are and how they look at the world around them. Students will need to be organised, be prepared to work independently to develop exciting ideas, be experimental, be open to ideas

and suggestions, be prepared to set up photo shoots using props or staging, work with others to share ideas and resources, be prepared to make mistakes and learn from them and work hard to develop your self-confidence.

### What you will need to do as part of your learning at home?

You are expected to complete a minimum of an hour and a half a week on your photography GCSE outside lesson time. This may take the form of photo shoots or written analysis/annotation in your digital portfolio. You will be given full access to Adobe Photoshop at home for editing your photographs and your work will be stored in a digital portfolio which you will also be able to access from home. You will also have your own dedicated online folder where you can access and save your work when completing home learning.

It is essential that you are organised and that you commit to completing shoots outside lesson time and all work you do both in and outside lessons contributes to your final grade

### Links to post-16 pathways

Many of our GCSE students progress onto our excellent A Level Photography course and then on to art foundation or degree courses in photography or related areas. The creative industries are growing by around 8% every year and are presently worth £13 million an HOUR to the UK Economy. Opportunities for employment are many and varied in this area and a creative course like Photography will enrich your future career choices by developing your creative skills.

For more information about our photography course, visit our <u>department website</u>.



# **Religious Studies**

### Examination Board I AQA Syllabus Number I 8062 A

### Course content

The subject at GCSE reflects the importance religion can play in a modern society. The two main religions we will be focusing on are Christianity and Islam. The course tackles religious and secular perspectives on a range of moral and social issues and explores humanistic and atheist beliefs. Religious studies is accessible to persons of any religious persuasion or none. Students focus on four main themes during their studies.

### Theme A: Relationships and families

- This theme is about personal and sexual relationships, including heterosexual and homosexual relationships and religious attitudes towards them.
- How people show their commitment through marriage and other forms of cohabitation and what the family in the twenty-first century looks like.
- This theme explores divorce as well as remarriage.
- · Gender equality in the home and society.

### Theme B: Religion and life

- This theme explores science and religion; how they compare and how they clash, especially on ideas about the origins of the universe and life.
- The value of the world, including environmental issues and animal rights.
- The value of human life, including issues of euthanasia and abortion.

### Theme D: Religion, peace and conflict

- Religious beliefs and attitudes towards peace, justice, forgiveness and reconciliation.
- Religious beliefs and teachings about violence and terrorism, both of which some religious and non-religious people are involved in.
- Beliefs and teachings about war itself and attitudes to conflict and fighting war, including when religious believers will go to war.
- Religious attitudes to peace, including how individuals have fought for peace and how religions support victims of war.

### Theme E: Religion, crime and punishment

- What we mean by crime and why people commit crimes, including the idea of evil people and action, and the way society deals with offenders.
- Impact of crimes, the suffering they cause, and how we should help victims of crime.
- Idea of punishment and the debate about the death penalty.
- Religious teachings and belief about human nature, repentance and forgiveness.

### **Course structure**

### Year 9:

- In the first term a range of themes and issues are explored (abortion, euthanasia, miracles, religious expression, animal rights, etc.)
- · Beliefs and teachings of Christianity and Islam
- Theme A: Religion and Families
- Theme B: Religion and life

### Year 10:

- Christian practices
- Islam practices
- Theme D: Religion, peace and conflict
- Theme E: Religion, crime and punishment
- Beliefs and teachings of Christianity and Islam

### Year 11:

Beliefs, teachings and practices of Christianity and Islam

- All themes
- Revision and preparing for the GCSE

### **Assessment information**

You will be assessed throughout the course with tests every half term, in the form of peer assessment, self-assessment and teacher assessment. You will also be assessed on a project based on the religious aspects or the thematic aspect of the course (this is not a formally assessed piece of work, but builds on the skills necessary for the course).

### **Examination information**

Two written examinations = 1 hour 45 minutes each assessing 50% of the course content. There will be multiple choice, short answer and essay questions in both exams.

Paper 1: Beliefs, teachings and practices of two religions (Christianity and Islam). Each theme has a common structure of two five-part questions of 1, 2, 4, 5 and 12 marks. Each theme is marked out of 48. Paper 1 = 96 marks (plus 5 marks for spelling, punctuation and grammar).

Paper 2: Religious, philosophical and ethical studies themes (Four themes). Each theme has a common structure of one five-part question of 1, 2, 4, 5 and 12 marks. Each theme is marked out of 24. Paper 2 = 96 marks (plus 5 marks for spelling, punctuation and grammar). Total marks: 202

### What do you have to do to be successful in this subject?

- · Be interested in discussing and debating ideas.
- Looking at how different world viewpoints look at the same issues.
- You will need to read around topics by watching the news, reading the news and debating the news
- Be interested in what's happening in the world and how current affairs are affected by personal belief systems.
- You will need to be prepared to discuss and debate issues.
- You will need to be organised and be able to work independently and within a group.
- Good writing skills.
- You will need to be keen to practise skills such as negotiation, collaborations, discussion and debate.

### Career paths

If you are thinking about taking an A-level in religious studies, history, English, philosophy and ethics, sociology, government & politics or law, this would be a good subject for you. Religious studies is a relevant qualification for any job which involves working with other people but is especially relevant if you are interested in a career as a police officer, solicitor, social worker, teacher, doctor/nurse, and working in the armed forces.

### What you will need to do as a part of your home learning

You will be expected to complete an hour of homework every week. Students must complete homework at the times that it is set and catch up on any work and/or homework they have missed due to absence. This is also a subject that is supported by wider reading and an interest in current affairs. Watching the news and reading newspapers will help give you more information about what is happening in the world around you.

# **Science - Triple Pathway**

Examination board I AQA Syllabus number I 8461, 8462, 8463

### Course content

Biology units	Chemistry units	Physics units
B1 Cell biology	C1 Atomic structure	P1 Forces
B2 Organisation	C2 Bonding	P2 Energy
B3 Infection and response	C3 Quantitative chemistry	P3 Waves
B4 Bioenergetics	C4 Chemical changes	P4 Electricity
B5 Homeostasis and response	C5 Energy changes	P5 Magnetism
B6 Inheritance and evolution	C6 Rates of reaction	P6 Particle model of matter
B7 Ecology	C7 Organic chemistry	P7 Atomic structure
	C8 Chemical analysis	P8 Space physics
	C9 Chemistry of the	
	atmosphere	
	C10 Using resources	

For more information go to: www.aqa.org.uk/subjects/science/new-science-gcse-specifications

### **Course structure**

Content is taught over three years from the beginning of Year 9.

### **Examination information**

- There are two examinations taken in June of Year 11 for Biology.
- There are two examinations taken in June of Year 11 for Chemistry.
- There are two examinations taken in June of Year 11 for Physics.

Each paper is 1 hour 45 minutes. Calculators are permitted in examinations. Candidates are required to memorise most equations.

### What do you have to do to be successful in this subject?

Getting things wrong is part of being a good scientist. Work really hard and don't give up. Enjoy the process of scientific investigation and discovery!

### What you will need to do as a part of your home learning

Students will need to focus on exam questions, work related to required practicals, and consistent revision throughout their GCSEs.

### Links to post-16 pathways

Students who want to have a career in any science-related field should study the subject at A level. A level science subjects are also highly thought of within higher education, particularly Russell Group universities. A degree in a science subject can lead to a wide range of STEM (science, technology, engineering, maths) careers.



# **Textiles: Art and Design**

### Examination board I AQA Syllabus number I 8204

### Course content

This is an exciting and creative course that involves the creation of designs and products for woven, knitted, stitched, printed or decorative textiles that might have a functional or non-functional purpose. Students are required to work in one or more area(s) of textile design, such as those listed below:

- Art textiles
- Fashion design and illustration
- Costume design
- Constructed textiles
- Printed and dyed textiles
- Surface pattern
- · Stitched and/or embellished textiles
- · Soft furnishings and/or textiles for interiors
- · Digital textiles
- Installed textiles

Students are taught through practical skills, in a series of small projects ranging from interior design, costume design, fashion and accessories design. Students are taught fashion illustration and textiles design techniques using a range of design tools including computer aided design. Students learn how to add colour and pattern to a variety of fabrics using a range of printing processes, dyeing, and embroidery and embellishment techniques, using a range of equipment and technology. Students will also learn basic pattern block making and pattern cutting, as well as a variety of construction techniques, so they develop the skills to both design and make garments or products. Students also learn about the design and manufacturing industry, technological developments, environmental issues and sustainability in relation to manufacture and use of a range of products and materials. The course has excellent work-related learning links. We have connections industry professionals, designers and illustrators and offer a supportive range of trips for enrichment, including summer schools and workshops delivered by outside agencies such as University of the Arts London, FAD and TRAID. These often provide a platform for showcasing designs and creations.

### **Course structure**

Component 1: personal portfolio

Component 2: externally set assignment

In Year 9 students complete two practical projects based around textiles, fashion and interior design. They will learn a range of skills, processes and techniques that they can apply to their portfolio unit over years 10 and 11. From January until May of Year 11 students will complete the externally set assignment.

### **Assessment information**

- Component 1: a portfolio that in total shows explicit coverage of the four assessment objectives. It must include a sustained project evidencing the journey from initial engagement to the realisation of intentions and a selection of further work undertaken during the student's course of study. No time limit, 60% of GCSE.
- Component 2: externally set assignment: Students respond to their chosen starting point from an externally set assignment paper relating to their subject title, evidencing coverage of all four assessment objectives. Preparatory period followed by 10 hours of supervised time, 40% of GCSE.



### **Examination information**

Component 2: externally set assignment. This is based on independent sketchbook research and students' final outcome. Students will receive a themed examination paper in January or February. A period of preparation time usually over six to eight weeks will be followed by ten hours in which Students will work over two days unaided to complete their response to the examination theme.

### What do you have to do to be successful in this subject?

### Students must:

- Have a creative interest in textiles, fashion and design.
- · Be inquisitive about the future of design.
- Be inventive and creative using fabrics, colour, pattern and textile processes.
- Have an interest in studying the subject at level 3.
- Be experimental and open to ideas and suggestions.

### Students will:

- Draw from direct observation and other contextual sources.
- Develop textiles skills using a wide range of materials and techniques.
- Study a range of artists and designers/art and design movements to influence their own work.
- · Think and be creative and learn how to work independently.

### What you will need to do as part of your learning at home?

- Visit museums and galleries as often as possible.
- Read articles about fashion and the fashion industry in magazines and newspaper.
- Keep a sketchbook or visual journal recording things that are of interest to you, or that may inspire designs.
- Complete all homework on time to the best of their ability.

### Links to post-16 pathways

The fashion and textiles industry is a growing industry with many career opportunities in design, styling, marketing and management. A qualification in textiles design will support applications to further and then higher education, university and art college foundation/degree courses, including fashion design, textile design, costume design, interior design, fine art, fashion business, fashion marketing and fashion management, and apprenticeships. Graduates from these courses enjoy careers in the textiles industry as designers, stylists, pattern cutters, product developers, buyers, merchandisers/marketers, journalists, retail managers and consultants.

Stoke Newington School & Sixth Form Clissold Road London N16 9EX

Telephone: 020 7241 9600

Email: admin@sns.hackney.sch.uk

www.sns.hackney.sch.uk

@stokeyschool

@ @stokenewingtonschool

Headteacher: Zehra Jaffer























